

# 2022-2023 End of Year Report



Prepared by
Kasey Huebner
Principal

"A PLACE LIKE NO OTHER!"

## Note from the Principal



#### Note from the Principal

Throughout this school year, our students have shown great motivation and commitment to the years, resulting in the expected growth we had hoped for. They have embraced challenges, expanded their knowledge, and demonstrated exceptional progress in various areas. Their achievements are a testament to their perseverance and the quality of education they have received.

The outstanding experiences that staff provides our students have played a pivotal role in their personal and academic growth. From engaging classroom discussions to hands-on projects, field trips, and extracurricular activities, our students have been exposed to a wide range of opportunities that have enriched their learning journey. These experiences have not only enhanced their understanding of the subjects but also nurtured their creativity, critical thinking, and problem-solving skills.

I want to express my sincere appreciation to everyone who has played a part in making this year truly exceptional. Together, everyone created and nurtured a community of learners who are motivated, supported, and driven to achieve their full potential. I hope we can carry this momentum forward and continue to strive for excellence in the coming years.

Mr. Huebner

#### '22-'23 Highlights

**Winter Blast** 

**Fall Blast** 

YMCA Reading Buddies

**Music Concerts** 

**BRAWL** 

Live hatching baby chicks

**Field Trips** 

**Pen Pals** 

**Arnolds Park Energy Bus Day** 

**Reading Around Community** 

**Academic Scores** 

**Energy Bus Winter Open House** 

K-8 Art Show - 3rd Grade Art Show

**3rd Grade Community Connections** 

**PreK Field Trips** 

## Attendance

2018-2019 95% 2019 -2020 95% 2020-2021 95% 2021-2022 94% 2022-2023 95% ★



## Count Day Enrollment

2018-2019	552
2019 -2020	566
2020-2021	459
2021-2022	531
2022-2023	537

#### | Behavior | Referrals

2018-2019 145 2019 -2020 NA 2020-2021 68 2021-2022 65 2022-2023 41

492 behavior intervention sessions 9 Students were daily checkins - 561 total

(365 behavior intervention Sessions In 2021-2022)



#### Student Demographic Information



White -	521 students	White -	476 students
Black -	19 students	Black -	18 students
Hispanic -	25 students	Hispanic -	23 students
Native American -	5 students	Native American -	1 students
Asian -	10 students	Asian -	1 students
Pacific Islander	3 students	Pacific Islander	0 students
Special Ed –	94 students	Special Ed –	85 students
Low SES –	158 students	Low SES –	175 students
Title I Reading	89 students	Title I Reading	105 students

2021-2022

2022-2023

#### Student Demographic Information

#### 2021-2022-

Full Time Faculty- 35

Part Time Faculty- 4 (shared with other buildings)

Support Staff- 1 Office Manager, 1 Office Assistant, 33 associates, 3 custodians, 2 Nurse

#### <u>2022-2023-</u>

Full Time Faculty- 37

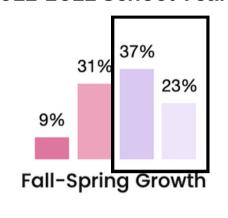
Part Time Faculty- 5

Support Staff- 1 Office Manager, 1 Office Assistant, 34 associates, 4 custodians, 1 Nurse

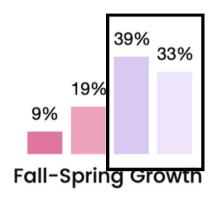
#### aReading Growth Data

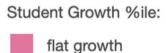






2022-2023 School Year



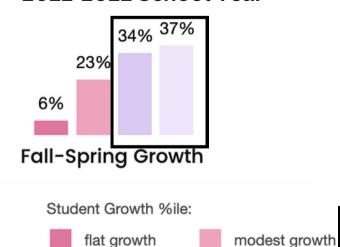




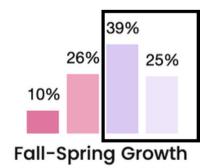


#### aMath Growth Data

2021-2022 School Year



#### 2022-2023 School Year



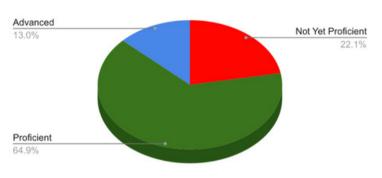


# **2022-2023 ISASP Data**



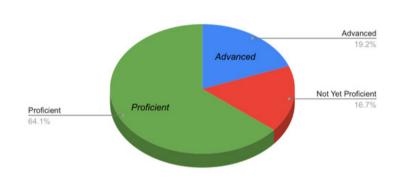
4th Grade Math 2022-2023

70% Proficient



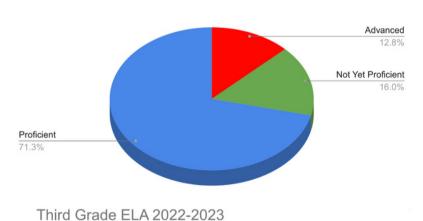
4th Grade ELA 2022-2023

Proficient



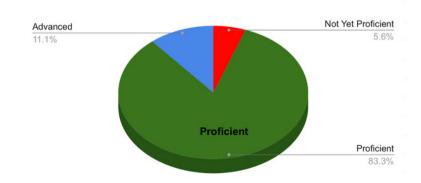
3rd Grade Math

Proficient



The 2022-2023 results are unpublished and won't be published until this summer when the results are officially released

Proficient



# Meet Our New Members For 2023-2024 School year





MACKENZIE PETA 3RD GRADE



JANA CHRISTIANS 3RD GRADE



RENA COATES 1ST GRADE



MADDIE FAY 1ST GRADE



MADDIE VIERKANT SPEICAL ED



PAULA DICKS KINDERGARTEN



**EMMA HAMM**SPEICAL ED
ANTICIPATED STARTING DATE: JANUARY 2024